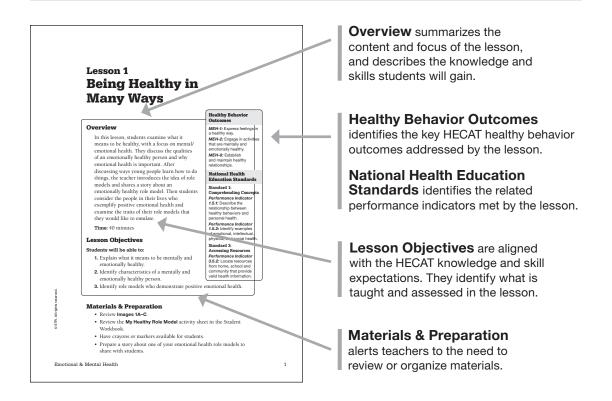

## How to Use the Teacher Guide

Each lesson in the module contains a succinct overview of the learning objectives, teacher preparation, and alignment to HECAT Healthy Behavior Outcomes and the National Health Education Standards. Lessons are clear and easy to teach.








## Activity Sheet Masters (K–2) or Student Workbooks (3–5)

In Grades K–2, student materials are provided as masters.

In Grades 3–5, student workbooks contain all reading sheets and activity sheets.



## **Digital Resources**

Masters, teacher pages and other materials can be downloaded from the *HealthSmart* website:

www.etr.org/healthsmart/print-edition/digital-resources

Each grade level set also includes a flash drive with these materials.

## **Teacher Cues**

The lessons provide the following cues for teachers:

Ask & Discuss	Check out current student thinking, knowledge and understanding using interactive discussion.
Assess	Collect student work that demonstrates learning and evaluate.
Assign	Give students an assignment to complete outside of class.
Close	Provide closure to the lesson by helping students process and review the learning and connect it to their lives.
Complete	Have students complete an activity sheet or other project.
Create	Have students generate a list, design a poster, write a story, or create a drawing or other piece of original work.
Debrief	Follow up with students on out-of-class assignments and take-home items.
Demonstrate	Model or have students model an action.
Enrich & Extend	Continue and deepen the learning with optional supplemental activities or materials.
Explain	Help students build understanding and comprehension of lesson activities, concepts, issues and skills.
Model	Provide guidance on how to perform a skill or task.
Monitor	Have students assess and track their own health behaviors.
Practice	Have students demonstrate proper procedures for a skill or behavior.
Problem Solve	Engage students in applying their learning to analyze situations or scenarios.
Read	Read or have students read information from the <i>Student Workbook</i> or a reading sheet.

Reinforce	Provide feedback on student skill practice and reinforce the correct use of the skill.
Review	Revisit and reinforce previous concepts and learning.
Send Home	Have students take materials or completed work home to share with family.
Share	Have students present completed activity sheets, projects or personal information to the class or school.
Show	Present images or slides to students.
State	Deliver a <i>HealthSmart</i> Message to students.
Summarize	Emphasize key points from discussion and add any important information not covered.
Survey	Explore present health practices, attitudes and peer norms.